Covid-19 Parenting ne-on-One Tim


Can't go to work? Schools closed? Worried about money? It is normal to feel stressed and overwhelmed.

We can also see this as a chance to make better relationships with our children and teenagers. One-on-One time is free and fun. It makes children feel loved and secure, and shows them that they are important.

Set aside time to spend with each child.

It can be for just 20 minutes, or longer - it's up to us.

It can be at the same time each day so children or teenagers can look forward to it.



Ask your child what they would like to do.

Choosing builds their self confidence. If they want to do something that isn't OK with physical distancing, then this is a chance to talk with them about this. (see next leaflet)

Ideas with your baby/toddler.

- Copy their facial expression and sounds.
- Sing songs, make music with pots and spoons.
- Stack cups or blocks.
- Tell a story, read a book, or share pictures.

Switch off the TV and phone. This is virus-free time.

Ideas with your teenager.

- Talk about something they like: sports, music, celebrities, friends.
- Cook a favourite meal together.
- Exercise together to their favorite music.

Ideas with your young child.

- Read a book or look at pictures.
- Make drawings with crayons or pencils.
- Dance to music or sing songs!
- Do a chore together make cleaning and cooking a game!
- Help with school work.

Listen to them, look at them. Give them your full attention. Have fun!

For more information click below links:

Parenting tips from WHO

Parenting tips from UNICEF

In worldwide languages























































Covid-19 Parenting Keeping It Positive

It's hard to feel positive when our kids or teenagers are driving us crazy. We often end up saying "Stop doing that!" But children are much more likely to do what we ask if we give them positive instructions and lots of praise for what they do right.

Say the behaviour you want to see.

Use positive words when telling your child what to do: like "Please put your clothes away" (instead of "Don't make a mess").

It's all in the delivery.


Shouting at your child will just make you and them more stressed and angrier. Get your child's attention by using their name. Speak in a calm voice.

Praise your child when they are behaving well.

Try praising your child or teenager for something they have done well. They may not show it, but you'll see them doing that good thing again. It will also reassure them that you notice and care.

Get real.


Can your child actually do what you are asking them? It is very hard for a child to keep quiet inside for a whole day but maybe they can keep quiet for 15 minutes while you are on a call.



Help your teen stay connected.



Teens especially need to be able to communicate with their friends. Help your teen connect through social media and other safe distancing ways. This is something you can do together, too!



For more information click below links:

Parenting tips from WHO

Parenting tips from UNICEF

In worldwide languages























































Covid-19 Parenting Structure Up

COVID-19 has interrupted our daily work, home and school routines. This is hard for children, teenagers and for you. Making new routines can help.

Create a flexible but consistent daily routine.

- Make a schedule for you and your children that has time for structured activities as well as free time. This can help children feel more secure and better behaved.
- Children or teenagers can help plan the routine for the day - like making a school timetable. Children will follow this better if they help to make it.
- Include exercise in each day this helps with stress and kids with lots of energy at home.

Teach vour child about 🗇 keeping safe distances

- If it is OK in your country, get children
- You can also write letters and draw pictures to share with people. Put them up outside your home for others to see!
- You can reassure your child by talking about how you are keeping safe. Listen to their suggestions and take them seriously.


Make handwashing and hygiene fun



Make a 20-second song for washing hands. Add actions! Give children points and praise for regular handwashing.



Make a game to see how few times we can touch our faces with a reward for the least number of touches (you can count for each other).



You are a model for your child's behavior.

If you practice keeping safe distances and hygiene yourself, and treat others with compassion, especially those who are sick or vulnerable - your children and teenagers will learn from you.

At the end of each day, take a minute to think about the day. Tell your child about one positive or fun thing they did.

Praise yourself for what you. did well today. You are a star!



For more information click below links:

Parenting tips from WHO

Parenting tips from UNICEF

In worldwide languages

























































Covid-19 Parenting When Children Misbehave...

All children misbehave. It is normal when children are tired, hungry, afraid, or learning independence. And they can drive us crazy when stuck at home.

Redirect.

- Catch difficult behavior early and redirect your kids' attention from a negative to a good behavior.
- Stop it before it starts! When they start to get restless, you can distract with something interesting or fun: "Come, let's play a game together."

Take a Pause.

Feel like screaming? Give yourself a 10-second pause. Breathe in and out slowly five times. Then try to respond in a calmer way.

Millions of parents say this helps - A LOT.



Use consequences.

Consequences help teach our children responsibility for what they do. They also allow discipline that is controlled. This is more effective than hitting or shouting.

Give your child a choice to follow your instruction before giving them the consequence.

Try to stay calm when giving the consequence.


Make sure you can follow through with the consequence. For example, taking away a teenager's phone for a week is hard to enforce. Taking it away for one hour is more realistic.

Once the consequence is over, give your child a chance to do something good, and praise them for it.

Keep using **Tips 1-3**

One-on-One time, praise for being good, and consistent routines will reduce difficult behaviour.

Give your children and teens simple jobs with responsibilities. Just make sure it is something they are able to do. And praise them when they do it!



For more information click below links:

Parenting tips from WHO

Parenting tips from UNICEF

In worldwide languages























































Covid-19 Parenting Keep Calm and Manage Stress

This is a stressful time. Take care of yourself, so you can support your children.

You are not alone.

Millions of people have the same fears as us. Find someone who you can talk to about how you are feeling.

Listen to them. Avoid social media that makes you feel panicked.

Take a break.

We all need a break sometimes. When your children are asleep, do something fun or relaxing for yourself. Make a list of healthy activities that YOU like to do. You deserve it!

Listen to your kids.

Be open and listen to your children. Your children will look to you for support and reassurance. Listen to your children when they share how they are feeling. Accept how they feel and give them comfort.



Take a Pause.

1-minute relaxation activity that you can do whenever you are feeling stressed or worried.

Step 1: Set up

- · Find a comfortable sitting position, your feet flat on the floor, your hands resting in your lap.
- Close your eyes if you feel comfortable.

> Step 2: Think, feel, body

- · Ask yourself, "What am I thinking now?"
- Notice your thoughts. Notice if they are negative or positive.
- Notice how you feel emotionally. Notice if your feelings are happy or not.
- Notice how your body feels. Notice anything that hurts or is tense.

Taking a Pause can also be helpful when you find your child is irritating you or has done something wrong. It gives you a chance to be calmer.

Even a few deep breaths or connecting with the feeling of the floor beneath can make a difference.

You can also Take a Pause with your children!

Step 3: Focus on your breath

- · Listen to your breath as it goes in and out.
- · You can put a hand on your stomach and feel it rise and fall with each breath.
- You may want to say to yourself "It's okay. Whatever it is, I am okay."
- · Then just listen to your breath for a while.

Step 4: Coming back

- Notice how your whole body feels.
- Listen to the sounds in the room.

Step 5: Reflecting

- Think "do I feel different at all?".
- When you are ready, open your eyes.

For more information click below links:

Parenting tips from WHO

Parenting tips from UNICEF

In worldwide languages



























































Covid-19 Parenting Talking about COVID-19

Be willing to talk. They will already have heard something. Silence and secrets do not protect our children. Honesty and openness do. Think about how much they will understand. You know them best.

Be open and listen.

Allow your child to talk freely. Ask them open questions and find out how much they already know.

Be honest.

Always answer their questions truthfully. Think about how old your child is and how much they can understand.

Be supportive.

Your child may be scared or confused. Give them space to share how they are feeling and let them know you are there for them.

It is OK not to know the answers.

It is fine to say "We don't know, but we are working on it; or we don't know, 'but we think'." Use this as an opportunity to learn something new with your child!



Heroes not bullies.

 $(\langle \rangle$

Some may not be true. Use trustworthy sites:

There are a lot of stories going around


https://www.who.int/emergencies/diseases/novel-coronavirus-2019/advice-for-public

and https://www.unicef.org/coronavirus/covid-19 from WHO and UNICEF.

Explain that COVID-19 has nothing to do with the way someone looks, where they are from, or what language they speak.

Tell your child that we can be compassionate to people who are sick and those who are caring for them.

Look for stories of people who are working to stop the outbreak and are caring for sick people.



End on a good note.

Check to see if your child is okay. Remind them that you care and that they can talk to you anytime. Then do something fun together!

For more information click below links:

Parenting tips from WHO

Parenting tips from UNICEF

In worldwide languages























































Covid-19 Parenting Keeping Children Safe Online

Children and teens are now spending a lot more time online. Being connected helps them reduce the impact of COVID-19 and encourages them to continue with their lives... but it also presents risks and dangers.

Online Risks.

Adults targeting children for sexual purposes on social media, gaming, and messaging platforms.

Harmful content - violence, misogyny, xenophobia, inciting suicide and self-harm, misinformation, pornography

Teens sharing personal information and sexual photos or videos of themselves.

Cyberbullying from peers and strangers.

Tech fixes to protect your children online.

- > Set up parental controls
- > Turn on SafeSearch on your browser.
- Set up strict privacy settings on online apps and games.
- Over webcams when not in use.

Create healthy and safe online habits.

Involve your child or teen in creating family tech agreements about healthy device use.

Create device-free spaces and times in your house (eating, playing, schoolwork, and sleeping).

Help your child learn how to keep personal information private, especially from strangers - some people are not who they say they

Remind your children that what goes online stays online (messages, photos, and videos).

Actively supervise children's time online, including computers, smartphones, and tablets.



Spend time with your child or teen online.

- > Explore websites, social media, games, and apps together.
 - Talk to your teen on how to report inappropriate content (see
 - Common Sense Media has great advice for apps, games and entertainment for different ages.

Keep your child safe with open communication.

- Tell your children that if they experience something online that makes them feel upset, uncomfortable, or scared, they can talk to you and you will not get mad or punish them.
- > Be alert to signs of distress. Notice if your child is being withdrawn, upset, secretive, or obsessed with online activities.
 - Create trusting relationships and open communication through positive support and encouragement.
 - Note that every child is unique and may use different ways to communicate. Take time to adjust your message for your child's needs.

For example, children with learning disabilities, may require information in simple formats.

Share with colleagues, friends and family | Spread the word | Keep children safe online.

Report online violence against children:

Other resources:

CHILD HELPLINE

INHOPE HOTLINES

SAFETY BOOKLET

OTHER LANGUAGES

























































Covid-19 Parenting Family Budgeting in Times of Financial Stress

Millions are stressed about money because of COVID-19. It can make us feel exhausted, angry, and distracted Children or teenagers asking for things can cause arguments. It can help them a lot when we involve them with family budgeting.

and teens in budget.

- Involve children (2) A budget is how we decide what we will spend our money on, even in stressful times.
- making a family Making a budget together helps children understand that we all need to make hard decisions in difficult times.
 - > It also helps families to have enough at the end of the month, and borrow less.



There may be help you can get.

Your government may be giving money, or food parcels to families during COVID-19.

places in your community are giving support.

What do we spend now?

- Get a piece of paper (or old newspaper or a cardboard box) and a pen.
- Draw pictures of all the things that you and your family spend money on each month.
- Write next to each picture how much each thing costs.
- Add up how much money you have to spend each month.

Talk about needs and wants.

- Needs: Which things are important or must haves for your family to survive? (like food, soap to wash hands, needs for ill or disabled family members).
- Wants: Which things are nice to have but not essential?
- Discuss with your children what things you could try to spend less on as a family.

Build your own budget.

- > Find a bag of stones or anything with lots of bits. This is your money for the month.
- As a family, decide what you will spend on what, and put the stones on your picture.
- If you can save even a tiny amount for the future, or for an emergency it is great.

Well done! Millions of families find that this helps.

For more information click below links:

TIPS FROM WHO

TIPS FROM UNICEF

OTHER LANGUAGES



























































Covid-19 Parenting Family Harmony at Home

When we model peaceful and loving relationships, our children feel more secure and loved. Positive language, active listening, and empathy help maintain a peaceful and happy family environment under stressful times.

We are models for our kids.

- How we talk and behave in front of our children is a big influence on how they behave too!
- Try to talk kindly to everyone in the family, adults and children.
- Bad communication between adults in the household can have a negative impact on our children.
- The more we practice modeling peaceful, loving relationships for our children, the more secure and loved they will feel.

Share the load.

- Looking after children and other family members is difficult, but it's much easier when responsibilities are shared.
- Try to share household chores, childcare, and other tasks equally amongst family members.
- Create a schedule for time "on" and time "off" with other adults in your household.
- It is okay to ask for help when you are feeling tired or stressed so that you can take a break.

Feeling stressed or angry?

- Give yourself a 10-second pause. Breathe in and out slowly five times. Then try to respond in a calmer way. Millions of parents say this helps - A LOT.
- Decide to take a break from arguing when you see arguments building up, and go into another room or outside if you can.
- See Tip Sheets on "When We Get Angry" and "Keep Calm and Manage Stress".

Use positive language. It works!

- > Tell others what you want them to do instead of what you don't want them to do: Instead of "Stop shouting," try "Please speak more quietly".
- Praise others to make them feel appreciated and good about themselves. Simple words like, "Thank you for clearing the dinner," or "Thank you for watching the baby" can make a big difference.

Nice things to do together as a family.

- Let each family member take turns choosing a whole family activity each day.
- Find ways to spend quality time alone with your partner and other adults in your home, too!

Be an empathetic active listener.

- > Listen to others when they are talking with you.
- Be open and show them that you hear what they are saying.
- It can help to summarise what you have heard before responding: "What I hear you saying is..."





Click HERE for useful resources and support if you are experiencing violence at home

For more information click below links:

TIPS FROM WHO

TIPS FROM UNICEF

OTHER LANGUAGES





























































Covid-19 Parenting Learning through Play

Millions of children face interruptions with schooling and often feel isolated from friends and peers. This tip is about learning through play – something that can be fun for all ages!

Types of play.

- There are many different types of play that can be $\left(\Sigma\right)$ both fun AND educational.
- Language, numbers, objects, drama, and music games give children opportunities to explore and express themselves in a safe and fun way.



Telling stories.

- Tell your children a story from your own childhood.
- Ask your children to tell you a story.
- Make up a new story together starting with "Once upon a time..." Each person adds a new sentence to the story.
- Act out a favorite story or movie older children can even direct younger ones while learning responsibility.

Change the object!

- Every day household items like brooms, mops, or scarfs can become fun props for games.
- Place an object in the center of has an idea, they jump in and show the rest what the object
- For example, a broom might become a horse, microphone, or even a guitar!

Movement games.

- Create a dance choreography to your children's favorite songs. First person does a dance move and everyone else copies. Everyone takes turns being the leader.
- "Challenge" who can do the most toe touches, jumping jacks, or laps around the room in a minute.
- "Mirror" each other's facial expressions, movements, sounds. One person can start as the leader and then switch. Try it with no leaders!
- Freeze dance: Play music or someone sings a song, and everyone dances. When the music stops, everyone must freeze. Last person still dancing becomes the judge for the next round.
- Animal dance: Same as above but when the music stops, call out a name of an animal, and everyone has to become that animal.

Memory game.

- First person says, "When COVID-19 ends, I am going to... (e.g, go to the park).
- Second person adds to first person, "When COVID-19 ends, I am going to the park and... (e.g., visit my best friend)".
- the room and whenever someone >> Each person adds to the previous trying to think of all of the fun things to do when COVID-19 ends.
 - You can change this to any scenario in the future (e.g., when I see my friends)

Singing.

- Singing songs to your baby or young child helps develop language.
- > Play or sing a song, and the first one to guess it right becomes the next leader.
 - Make up a song about handwashing or physical distancing. Add dance movements!



For more information click below links:

TIPS FROM WHO

TIPS FROM UNICEF

OTHER LANGUAGES




















































Covid-19 Parenting When We Get Angry

We love our children and teenagers, but stress from caregiving, money, and COVID-19 can make us angry. Here is how we can maintain control and manage our anger so we do not hurt others.

Stop the river at the source.

- The same things usually make us get stressed and angry every time.
- What makes you angry? When does it happen? How do you normally react?
- Prevent anger from starting in the first place. Get some sleep or rest when you are tired. Try to eat something when you are hungry. Ask someone for support when you are feeling alone.
- Look after yourself. Try the "Take a Pause" and "Managing Stress" resource sheets for ideas.





Brain science shows that if you control your anger or do something positive you increase your child's brain development. Be proud of yourself when you manage to do it!

That's real success!

Take a break.

- When you start feeling angry, take a 20-second cool down. Breathe in and out slowly 5 times before you speak or move.
- Go somewhere else for 10 minutes to regain control of your emotions. If you have safe outdoor space, go outside.
- If you are getting angry because your baby won't stop crying, it's OK to leave them on their back in a safe location, like a crib, and walk away for a bit. Check on your baby every 5-10 minutes.

Take care of yourself.

- We all need to connect. Talk to friends, family, and other support networks every day.
- Cut back on drinking alcohol or don't drink, especially when the kids are awake.
- Do you have weapons or things that can be used to hurt others? Lock them up, hide them or take them out of the home.
- It's ok to have your children stay somewhere safe or take them to a place where they can get help.

The COVID-19 crisis isn't forever – we just have to get through it now...one day at a time.

For more information click below links:

TIPS FROM UNICEF

OTHER LANGUAGES











TIPS FROM WHO

















































Covid-19 Parenting Parenting in Crowded Homes and Communities

Keeping your family healthy and safe from COVID-19 can feel even harder when you live in crowded conditions. There are things you can do to make this easier for your family.

Keep staying safe.

- Limit those leaving and returning to your immediate living space to as few and as infrequent as possible.
- Know the COVID-19 rules about what you can and can't do in your area.



Help your children with physical distancing.

Explain to your children that they have an important job of keeping themselves and their community healthy by temporarily physically distancing from others.

Show them extra positive attention when they make an effort to practice safe physical distancing from others.

Make handwashing and hygiene fun!

- It might be hard to find soap and water, but practicing good hygiene is more important now than ever.
- Try to wash all family members' hands as often as possible with soap and water.
- Help children teach each other how to wash their hands with soap and water.
- Encourage children to avoid touching their

Share the load.

- Looking after children and other family members is difficult in cramped spaces, but it's much easier when responsibilities are shared.
- Try to share household chores, childcare, and other tasks equally amongst family members.
- Create a schedule for time "on" and time "off" with other adults in your household.
- It is okay to ask for help when you are feeling tired or stressed so that you can take a break.

Exercise daily.

- Encourage children to think of activities they can do to exercise while avoiding contact with people who do not already live in your immediate space.
- Jumping activities, dancing or running in circles can be fun!

Take a Pause.

- You might not have space to yourself to deal with all the stress and emotions you are feeling.
- Notice when you are feeling stressed or upset and take a pause...even three deep breaths can make a difference!

Well done! Millions of families find that this helps







Keep using these tips

Keeping positive, having a routine and trying to get some one-to-one time with each child when you can will help you manage your children's behaviours and your feelings.

For more information click below links:

TIPS FROM WHO

TIPS FROM UNICER

OTHER LANGUAGES






























































Covid-19 Parenting Tips for Children with Disabilities

All children, including those with disabilities, need love, respect, nurturing, and time, especially during difficult and uncertain times.

Keep your child safe.

- It is strongly recommended that you follow local guidelines for COVID-19 while helping your child stay as active as possible both indoors and outdoors.
- Ask your local support team or intervention centres about special arrangements for the COVID-19.
- Keep emergency contact numbers where you can easily see it, such as on the refrigerator.



Be supportive, empathetic, and loving.

- Your child may not have the same support they usually have, and this can lead to additional challenges such as increased stress, anxiety, and frustration.
- Use physical and verbal support to make your child feel accepted and loved.
- Positive body language, gestures, and words make a big difference!

Communicating with your child.

- Get down to your child's level when communicating with your
- Maintain eye contact, a positive
 - Take your time to allow your child the space to communicate.
 - Observe, listen to, and confirm that you understand your child.

Reinforce the positive!

- Reinforce strengths with praise and stimulate their abilities rather than highlight the things they cannot do.
- Only help children when they need it. Too much support denies them the chance to become independent and can feel patronising.

Ask for help if you can.

- Share the load with other adult family members
- You are not alone! Keep connected with people who understand your situation. Share your challenges AND your successes.
- It is normal to feel stressed, frustrated, and afraid at this time.
- Be kind to yourself and take a break when you need to! Tip sheets "When We Get Angry" and "Keep Calm and Manage Stress" have some helpful advice.

Strengthen routines.

- Routines help children feel secure and safe. See tip sheet, "Structure Up!" for more info.
- Create a daily routine with activities that are familiar to your child and include some of their favourite activities.
- Help your child connect to friends and family members via phone chats, writing cards, or drawing pictures.
- Provide your child with choices so that they have a sense of control. This also increases self-esteem.
- Use simple language and clear instructions and nonverbal communication for children who need it (for example: gestures, pictures, and visual aids).

For more information click below links:

TIPS FROM UNICEF

OTHER LANGUAGES

EVIDENCE-BASE IS HERE

























































Covid-19 Parenting Tips for Parenting Teens

Adolescents may be missing school, friends and socialisation. It is important to provide them with extra support as well as the space to express themselves independently.

Spend time with your teen.

Plan creative ways to communicate with friends and family (e.g., writing messages or drawing pictures).

Cook a favourite meal together.

Exercise together to their favourite music. something they

Talk about like: sports, music, celebrities, friends.

Talking about COVID-19.

- Involve them in fact finding and listen to their questions.
- > Task them with exploring a topic and reporting back to the family from a radio programme, a newspaper article or the internet.

Sharing responsibilities.

- > Teens appreciate having extra responsibilities. Allow them to choose a special job that helps
- Create a time during the day where everyone shares one thing that they enjoyed.
- Share responsibilities equally amongst women/men and girls/ boys.

Making routines.

- Involve your teen in creating daily schedules.
- Set goals and rewards together.
- Make sure your teen has time to relax along with structured time for chores and schoolwork.



- Talk through the effects of challenging behaviour.
- Explore alternatives with your teen and let them make suggestions.
- Decide together on clear and fair rules and boundaries.
 - Praise your teen when they behave well and follow guidelines.

Promote kindness and compassion.

- Model kindness and compassion for those who are sick and those who are caring for the sick.
- Share how your teen can make a difference like standing up for someone facing discrimination or helping a neighbor with food deliveries if they live alone.

Help your teen manage stress.

- Teens will get stressed too sometime from different things than
- Allow them to express how they feel and accept their feelings.
- Try to listen to your teen and see things from their perspective.
- Do relaxing and fun activities together.



Keep your teen safe online.

- Involve your teen in creating family tech agreements about healthy device use.
- Help your teen learn how to keep personal information private, especially from strangers.
- Remind your teen that they can talk to you whenever they experience something upsetting online.

For more information click below links:

TIPS FROM UNICEF

OTHER LANGUAGES





























































Covid-19 Parenting Parenting a New Baby?

We spend a lot of time indoors with a young baby, and Covid-19 makes it much more intense. It is completely normal to feel isolated, overwhelmed, anxious, and scared for you and your baby.

Sharing is caring.

- Use social media, phone calls, and anything at your disposal to reach out and connect with others.
- Take turns with others to care for your baby. Take time for YOU.
- Sleep when your baby sleeps so you have energy.

Communicating with your baby.

- > Follow your baby's lead by copying or mirroring.
- Repeat and react to their babble or words.
- > Use your child's name when you speak to your baby.
- Use words to describe what your baby is doing.

Learning with your baby.

- Make their environment interesting!
- Babies respond to stimulation.
 - Let your baby explore the world through the 5 senses!

When babies cry.

- > Respond to your baby immediately.
- > Check to see what is making your baby cry.
- Swaddling or gently rocking can help calm your baby.
- Singing a lullaby or playing soft music can be soothing.
- > Keep calm and take a break! You can place your baby in a safe place on their back, and then walk away. Be sure to check on your baby every 5 to 10 minutes.
- > If you think your baby is injured or ill, call a health service provider or visit a clinic.

Babies learn through play!

- Get to your baby's level and make sure they can see and hear you.
- Play peek-a-boo, sing songs or Iullabies, stack blocks or cups.
- Make music together: banging on pots, playing with rattlers, shaking jars with beans.
- Share books together even at a very early age! Describe what is happening in the pictures. Let your baby explore books with all of the senses

Be gentle with your children as they learn, but also with yourself as the parent!

Just because something didn't go well today, or you lost your temper, this doesn't define who you are as a

Remind yourself of the things you did well today, even if they may seem small.

For more information click below links:

TIPS FROM UNICEF

OTHER LANGUAGES



























































Covid-19 Parenting Education and remote learning

COVID-19 has interrupted our children's education with school closures and remote learning. It is normal to feel overwhelmed when we have to help our children learn, especially when we also have stress about work and money.

Create a routine around learning and schoolwork.

- Make a daily plan with your child for when they can spend time doing educational activities.
- This can include structured schoolwork and other activities online, reading, writing, or arts.
- Allow flexibility and time for play and relaxation too.

Make learning fun and playful.


- Children learn best when learning is fun!
- Try to find ways to make learning playful to keep your child interested and engaged.

Remember that you are a parent NOT a substitute teacher!

- Your role is to support your child by creating a space to learn.
- You do not need to know all the answers. Help them explore their interests and ask questions.
- Go at your child's pace and be patient with yourself.

Stay connected with your child's school and teachers.

- Find out how to stay in touch with your children's teacher or school to stay informed, ask questions, and get more quidance.
- > If you are struggling or know someone who is struggling with school work or the home situation, please discuss this with a teacher that you feel close to.
- Parent groups or community groups can also be a good way to support each other with your home schooling.



Support your child when they go back to school.

- Tell your child that it is okay to feel scared or worried about going back to school.
- Allow your child to share how they are feeling. It is also normal if your child behaves different to their usual behaviour.
- Discuss how going to school might be different and how they can protect themselves from COVID-19.
- Ask them how their day went and support them if they experienced any difficulties.

For more information click below links

TIPS FROM END VIOLENCE

TIPS FROM WHO

TIPS FROM UNICEF

OTHER LANGUAGES



























































